



Society for Applied Anthropology Hybrid Annual Meeting Navigation Guide 2022

Contents

Hybrid Meeting Overview	2
Whova Attendee Desktop User Guide	4
Whova Attendee Mobile User Guide	11
Meeting Attendee Ethics, Collegiality, and Safety	18
Points of Contact	21





Hybrid Meeting Overview

The SfAA is pleased to offer a hybrid meeting format that allows opportunities for participation by a range of on-site and on-line attendees. Through the Whova meeting platform, you will be able to access the online program to find scheduled sessions and events (both online and in person), to connect with other meeting participants, set up virtual meetups, and access a digital content library of presentations and posters.

This document contains step-by-step guides for how to navigate Whova on a computer or on a mobile device as well as a meeting etiquette guide and points of contact. This hybrid meeting format includes a digital content library of pre-recorded, on-demand content, livestreamed content from both remote and onsite sessions, and onsite only sessions. This guide will help you to navigate the organization of the meeting in Whova. Below is an overview of the major modes of delivery for conference papers, posters, and sessions followed by guides for accessing and navigating the online program in Whova.

Pre-recorded Content

In the online program, you will find all pre-recorded, on-demand paper presentations, poster presentations, panel sessions, and videos entered into categorized lists. These lists sit at the beginning of the program schedule in the Tuesday, March 22, 8:00-8:01 AM time slot. You can click on each category (e.g., papers, sessions) to browse the available content or use the search function to search these and the rest of the program by author, theme, or TIG track.

	ed Anthropology 82nd Annual Meeting ap) Mar 22 - 26, 2022 Displaying in the event's time: 8:10 PM (MST) EX Switch to local time
 ☆ Home ⇒ Agenda > Generations 	Filter by tracks
Sessions Speakers Attendees Community	On-Demand Papers S00 AM - 801 AM On-Demand Digital Library (Whova) 37 Subsessions
 Messages (3) Photos Feedback to Whova Organizer Tips 	On-Demand Sessions On-Demand Sessions 8:00 AM - 801 AM On-Demand Digital Library (Whova) 17 Subsessions

Livestreaming Content

A number of sessions will be livestreamed during scheduled time slots beginning on Tuesday morning. In each session time slot, there will be three live-streamed sessions that are "Online Only." In these sessions, all presenters are speaking from a remote location. In each session timeslot, there will also be two onsite sessions "Livestreamed from SLC." All live-streamed sessions will be recorded and posted to Whova within 48 hours. These will then become part of the digital content library.

Onsite Only Content





The 2022 Annual Meeting will include a number of traditional onsite sessions. These will be listed in the online program labeled "Onsite." If you are onsite, you can attend these sessions. If you are online only, you will be able to access the abstracts and any materials the presenters submit. You will also be able to communicate with the presenters through the Q&A to request more information from them.



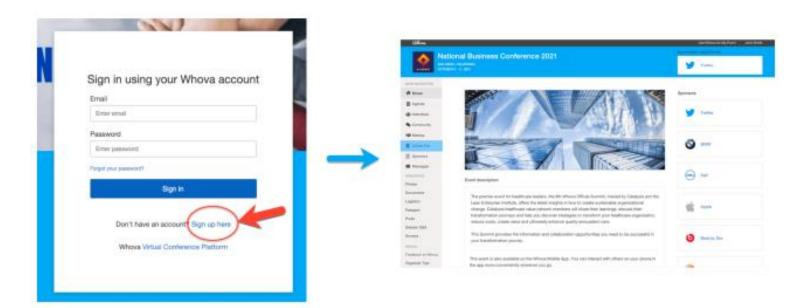


Whova Attendee Desktop User Guide

A guide for navigating the online program and session when using a computer.

Sign in to Whova

- 1. You will receive an email from Whova on with instructions for logging into the site. The link looks like https://whova.com/portal/webapp/xxxx/. Click "Sign up here" if you don't have an account yet and fill in your email and password. Make sure to use the email address you used when registering for the event. You will not be asked to pay anything to sign in. When logging in, you will automatically be taken to the conference main page.
- 2. Edit your profile. Other attendees will use this to network with you if you choose to be included in the attendee list.







View the Agenda and Plan Your Schedule

- 1. Find the agenda tab on the side of the screen. You should see a list of sessions for that day.
- 2. You can move through different days by selecting the date you want to view on the calendar at the top of the agenda.
- 3. Browse or search for sessions on the top bar.
- 4. Once you find the session you want to access, click on it.
- 5. If the session is live, it will begin playing immediately upon entering. Otherwise, a message will indicate the scheduled start time.
- 6. If the session hasn't occurred yet, you can click "Add to My Agenda" to put the session on your own personal agenda.

Demo E			ъ.				
WWW RAWIGATION	Fitter by tracks	• Q. Search o	ession name, location, or speaker name				
Attendess		Full Agenda		My Agenda			
Community	¢	Fri Feb 18	Sat Feb 19	Sun Feb 20	>		
Sponsors	7:30 AM						
Messages							
RESOURCES Session Q&A	Meet and Break						
Documents	Breakfast 7:30 AM - 8:30 AM			View Session Add to My	Agenda		
Logistics	Coral Lounge						
Polts	8:30 AM						
Speakers	0.00 PM						
Surveys	Meal and Break						
Twitter	Welcome by general and program chains Usev Session Add to My Agenda						
WHOVA.				\sim	_		

Access Live Streams and Session Videos

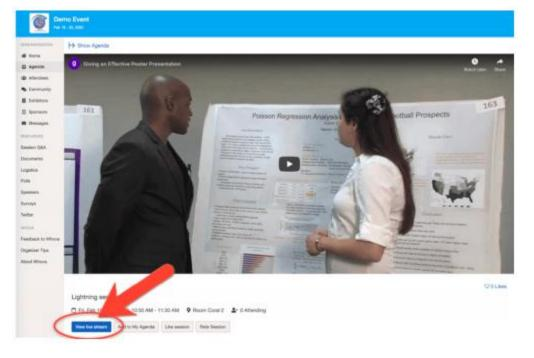
1. From the agenda list, click the session you want to watch.





2. If the streaming screen directly shows up, click "Proceed" to start watching the stream.

	no Event 0 - 88. 2002
MAIN NAVIGATION	H Show Agenda View Recording
# Home	
Agenda	
Attendees	
S Community	
Exhibitors	Warning
II Sponsors	
Messages	This session will start on February 18th, 8:30 AM PST. Currently the stream either has no
RESOURCES	people or is showing other sessions. Please come back later to attend this session.
Session Q&A	Proceed Anyway
Documents	
Logistics	
Polls	
Speakers	
Surveys	
Twitter	Reycola 🗘 0 Likes
WHOM	Keynote: Watson and the Era of Cognitive Computing
Feedback to Whova	🗋 Fri. Feb 18, 2022 🕚 8:30 AM - 9:30 AM 🎍 1 Attending 🛛 9 5 Questions
Organizer Tips	Add to My Agendia Like session Rate Session
About Whova	

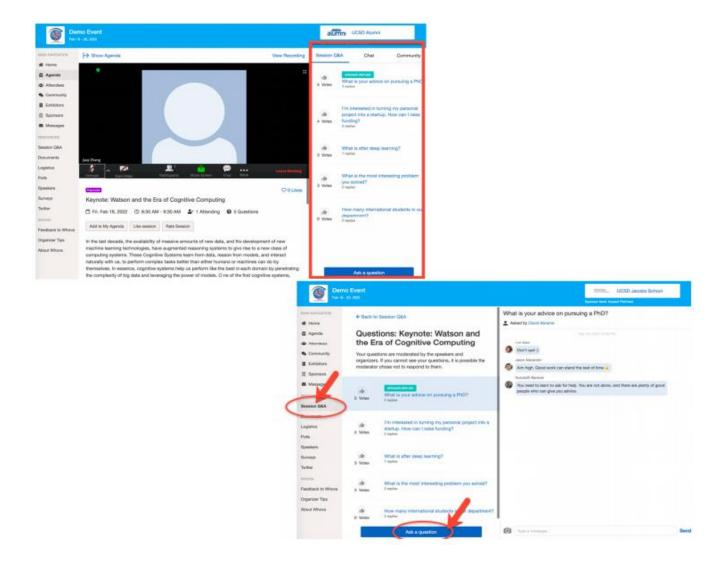






Ask Questions Using the Whova Q&A Module

- 1. You can access three tabs on the right side of the virtual session: Session Q&A, Chat, and Community. You can submit questions for the speakers through Session Q&A, participate in ongoing discussions with the other attendees viewing the session through Chat, and browse the Community Board where members can engage in general asynchronous chat topics and live meet-ups.
- 2. You can also access the "Session Q&A" tab on the left-hand sidebar underneath Resources. Here you can browse the ongoing Q&A for individual sessions.
- 3. Speakers in live sessions will respond to questions after their session. Speakers in prerecorded sessions (including posters) will respond to questions before and after sessions. The session Chat and Q&A will remain after the conference has ended (until June 24, 2022) to see answers to your questions.





Community

I Ishibitore

E Sponsors

S Messager

Settation Q&A



See Who is Attending the Event

- When you sign in for the first time, you will be asked: "Would you like to network with other attendees by listing yourself in the attendee list?" a. If you answer yes – you will be able to view the Attendees tab and will be included in the attendees list. b. If you answer no – you will not be able to view the Attendees tab and will not be included in the attendees list.
- 2. To view other attendees: Click the "Attendees" tab on the left side of the screen under "Main Navigation".
- 3. At the top of the page, you can search attendees by keywords such as company, name, or title.

et Adnah

View Profile

Sheensz Ahmad

Arikit Agarwal

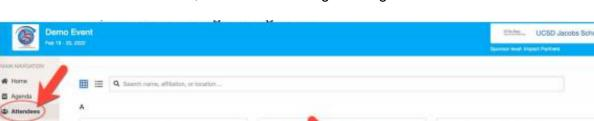
Send Message

Gautam Akiwate

Send Message

Propriety Appointable

Early on Crysteering Info



4. To start a conversation, click "Send Message" to begin a chat.

David Abrama

Anished

Sand M

Prabhav Agrawal

skills.for of The

View PypEle





Join Discussion on the Community Board

- 1. Click the Community tab on the side menu to the left of the screen.
- 2. Create a new conversation topic or click the chat to join existing topics like "Organizer Announcements".
- 3. Click "Follow" directly next to the topics on the Community Board that you want to stay up to date with. To find the topics you are following, choose between three tabs near the top of the topics list section: All Topics, Followed, and New Topics.
- 4. Check the Community board for conference updates and to ask questions.

1.754	mo Event II - 20, 2022		UC S
MAIN NAVIGATION	Add a topic or social group	Q. Searc	Local restaurant recommendations?
a ome	All Topics Followed	New Topics	Jason Alexander
Community	Meet-ups & Virtual Me Suggest a gathering (w.g. for o or elumni union), invite tellow.	lincer	I created topic: Local restaurant recommendations? -
Exhibitors	6 activities (6 messages)		EVis Brown
Sponsors Messages	Organizer Announcemen Check all announcements sent b	1111-11-11-11-11-11-11-11-11-11-11-11-1	https://yelp.to/qTKq/ePyUJQyKbQ
RESOURCES Session Q&A	9 announcements	O Follow	Xinde Jin Xinde Jin
Documents Logistics	Local restaurant recommendations?	7/15/2019	Step 14, 8018 131 AM
collance	Commenter .	6 miles	Alan Aima

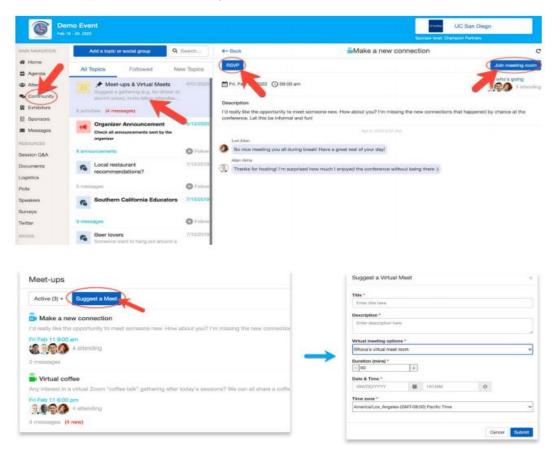




Start or Join a Virtual Meetup

- 1. Go to the Community Board and find the board for Meetups and Virtual Meets.
- 2. Find the meeting you are interested in, join directly, or click into it to see more details.
- 3. When the meetup starts, click "Join Meeting Room" to start chatting!
- 4. You can also suggest a new meetup by clicking "Suggest a Meet" and inputting the details.

Virtual Meets can be created by members or presenters to hold live discussions or receptions. Members will need to use their own Zoom or other virtual conferencing software to do so. SfAA is unable to provide moderators for these community meet-ups. Please refer to this <u>quick</u> reference <u>guide</u> for moderation tools within Zoom meetings and find <u>tips</u> for moderating here. As these virtual meet-ups are created, they will appear under the "Meet-ups and Virtual Meets" tab.







Whova Attendee Mobile User Guide

Download the Whova App

- 1. The Whova app is free to download.
- 2. Open the Apple Store or Android Store on your mobile device and search for "Whova." Or, visit https://whova.com/download/ in your mobile device's web browser.
- 3. When you have found Whova, click to download and install the Whova app.

Sign in to Whova

- 1. Make sure to use the email address you used when registering for the event. You will be able to login and will not be asked to pay anything to sign in.
- 2. Create a password and type in your name.
- 3. Edit your profile. Other attendees will use this to network with you if you choose to be included in the attendee list.
- 4. The app will take you to the conference home page automatically.

C Back Sign Up / Sign In In see who elve is artifierding, connect with other attainades, view even schedule, and more in Sign In with LinkedIn f Sign In with Facebook	Fill in your background information to connect with the right people.	Home Help
On used entral	Koncerner intri has an arman adder Adda School	Washington, D.C. August 22 - 34, 3020 Business Central Shington Guick Shortcuts Photos
Semultike Beau Biov	My Profile Looks Good	Leaderboard

View the Agenda and Plan Your Schedule

1. Find the Agenda tab at the bottom of the screen. You should see a list of sessions for that day.





- 2. You can move through different days by selecting the date you want to view on the calendar at the top of the agenda.
- 3. Browse or search for sessions on the top bar.
- 4. Once you find the session you want to access, click on it.
- 5. If the session is live, it will begin playing immediately upon entering. Otherwise, a message will indicate the scheduled start time.
- 6. If the session hasn't occurred yet, you can click "Add to My Agenda" to put the session on your own personal agenda and set a reminder.

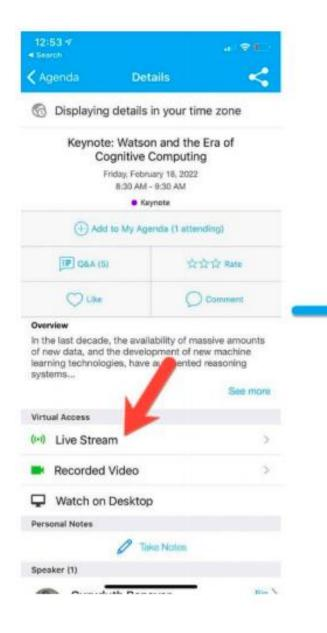
12:23 🕫 Search			atts	÷ 🗅
8	Trac	ks 🔻		٩
Fu	ll Agenda	M	ly Agenda	
		at Su 92		Tue 22
7:30 AM	_			
7:30 AM 8:30 AM	🚔 Breakfast			Ŧ
• •	Location: Cora	Lounge	Network at Bre	akfast
8:30 AM				
8:30 AM 8:45 AM	Welcome program		eral and	÷
•	2 0 0			
8:30 AM 8:30 AM	😞 Keynote:	Watson	and the	Ē
9:30 AM				
•	Speaker: Guru	duth Ban	avar	
	£100			
9:30 AM 9:30 AM	Break			
	Break Locatio Cora	Lounde		Ē
•	2 0	counge	Network at	Beach
		•	Network at	LITORK.
1		22	200	
Home	Agenda Atte	ndees Ca	ommunity M	essages
			-	

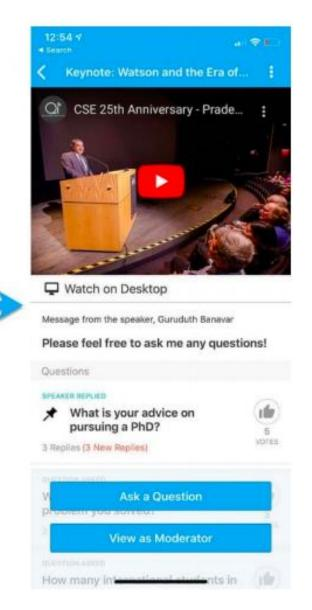
Access Live Streams and Session Videos

- 1. From the agenda list, click the session you want to watch.
- 2. If the streaming screen directly shows up, click "Proceed" to start watching the stream.













Use Session Q&A

- 1. On the session detail page, click the "Q&A" button; on the next page, view the existing questions, vote on the questions you are interested in, or click "Ask a Question" to ask a new one.
- 2. On the conference main page, you can also click the "Session Q&A" button; find the session you want to ask questions in and click on it.
- 3. Speakers in live sessions will respond to questions after their session. Speakers in prerecorded sessions (including posters) will respond to questions before and after sessions. The session Chat and Q&A will remain after the conference has ended.

	a) 🗢 🚍	7:56 -≉ ≪ Search
De	tails <	Questions for Keynote: Watson
aying details	in your time zone	Message from the speaker, Guruduth Banavar
Cognitive Friday, Feb	on and the Era of Computing ruary 18, 2022	Please feel free to ask me any question
	penda (1 attending)	What is your advice on pursuing a PhD? 3 Replies (3 New Replies)
CRA (5)	가가가가 Rate	QUESTION ASKED What is the most interesting problem you solved?
w data, and the devel	ilability of massive amounts opment of new machine e augmented reasoning See more	2 Replies (2 New Replies) QUESTION ASKED How many international students in our department? 1 Reply (1 New Reply)
al Access		Answered in Live Q&A
Live Stream	>	
Recorded Video	>	Printerested in the og my
Watch on Deskto	p	C Ask a Question
nal Notes		1 Strack 13 Mars from
0 1	ake Notes	View as Moderator
ker (1)		What is after deep learning?
A constant Per	Dis N	Threader (These states)





See Who is Attending the Event

- When you sign in for the first time, you will be asked: "Would you like to network with other attendees by listing yourself in the attendee list?" a. If you answer yes – you will be able to view the Attendees tab and will be included in the attendees list. b. If you answer no – you will not be able to view the Attendees tab and will not be included in the attendees list.
- 2. To view other attendees: Click the "Attendees" tab on the bottom of the screen to browse the attendee list.
- 3. At the top of the page, you can search attendees by keywords such as company, name, or title. In their professional profiles, you can take notes or request contact information.
- 4. To find people with common backgrounds and interests, click the "Recommended" tab on the top of the Attendees list to find Whova's recommendations about people you may be interested in networking with. Click into each item to see attendees who come from the same city or have the same affiliations, education background, or interests as you.
- 5. Say "Hi" with one click or start a private chat by clicking the "Message" button. You can convert it to a private group chat by inviting more people.



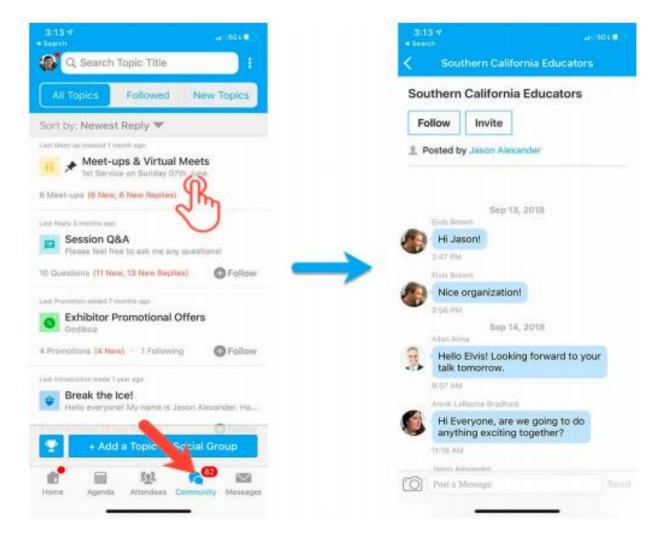
Join Discussion on the Community Board

- 1. Click the Community tab on the side menu to the left of the screen.
- 2. Check the Community board for conference updates and to ask questions.





- 3. Create a new conversation topic or click the chat to join existing topics like "Organizer Announcements".
- 4. Click "Follow" directly next to the topics on the Community Board that you want to stay up to date with. To find the topics you are following, choose between three tabs near the top of the topics list section: All Topics, Followed, and New Topics.
- 5. Check the Community board for conference updates and to ask questions.



Start or Join a Virtual Meetup

- 1. Go to the Community Board and find the board for Meetups and Virtual Meets.
- 2. Find the meeting you are interested in, join directly, or click into it to see more details.





- 3. When the meetup starts, click "Join Meeting Room" to start chatting!
- 4. You can also suggest a new meetup by clicking "Suggest a Meet" and inputting the details.

Virtual Meets can be created by members or presenters to hold live discussions or receptions. Members will need to use their own Zoom or other virtual conferencing software to do so. SfAA is unable to provide moderators for these community meet-ups. Please refer to this <u>quick</u> reference <u>guide</u> for moderation tools within Zoom meetings and find <u>tips</u> for moderating here. As these virtual meet-ups are created, they will appear under the "Meet-ups and Virtual Meets" tab.

5:05 4 A Searce		5:06-7	6:18 4 • Search
Kack Meet-ups & Virtual M	leets	Cancel Suggest a Virtual Meet Post	Cancel Suggest a Virtual Meet Post
Oisplaying details in your time	me zone		Title ' 0/200 characters
Filter by: All 🎔		Description * 0/2000 characters	Title
Past (3) Active (3)	Expand	Add a description	Description * 6/2000 duraders
02/11/2022 09:00 AM Make a new connection	Details >	Virtual Meeting Options* Select hosting method	Virtual Meeting Options"
Fid really like the opportunity to () () () () () () () () () () () () () (Join	External Meeting Link * Add meeting URL	Whowa's Virtual Meet room Whowa's Virtual Meets are capped at 30 participants per meeting room
02/11/2022 06:00 PM	Details >	Date and Time * Set a date	Date and Time' Set a date
 4 going 4 comments (4 new) 	Join	Timezone * America/Los_Angeles	Timezone * America/Los_Angeles
02/13/2022 07:00 PM 1st Service on Sunday	Details >	Duration " Set a duration	Duration *
07th June English Service 100 members	niot	Invite people	Whova's Virtual Meet room
Suggest a Meet		Post	





Meeting Attendee Ethics, Collegiality, and Safety

The SfAA is committed to providing a safe, inclusive and equitable environment during our annual meeting. In advance, we ask meeting participants to review two brief documents: https://www.appliedanthro.org/annual-meeting/meeting-information/statement-ethics https://www.appliedanthro.org/annual-meeting/meeting-information/statement-ethics https://www.appliedanthro.org/annual-meeting/meeting-information/statement-ethics

We request that your participation throughout the meeting be consistent with the ethical policies and practices in the above two documents. The SfAA reserves the right to remove individuals from the meeting for violations of the policies and practices. Please contact us with any questions or to report possible violations of these policies and practices at info@appliedanthro.org or (405) 843-5113.

Whova Etiquette

In an effort to make the SfAA's 2022 hybrid meeting an accessible and welcoming space for everyone, we ask all attendees and presenters to observe the following attendee guidelines. Failure to adhere to this etiquette may result in exclusion from the annual meeting's event platform, Whova.

Accessibility

Accessibility is vital for having an inclusive Annual Meeting. We want to provide the ability for all who participate to access and use all meeting content and features.

Please make sure to <u>review and follow the accessibility guidelines</u> at: <u>https://www.appliedanthro.org/annual-meeting/meeting-information</u>.

If you have <u>**questions or need assistance**</u>, please contact us at: <u>techcoordinator@appliedanthro.org</u>.

Thank you for doing your part to ensure that our Annual Meeting provides fair and equal access by following these key steps. All together we will advance SfAA's commitment to making a more just and inclusive world.

Community Discussion

While engaging in any of the community discussion and networking opportunities within Whova, please refrain from using inappropriate language of any kind. This can include language that in any way looks like, sounds like, or abbreviates any of the following: profanity, sexual content, explicit language, inappropriate references to sexual preferences, or offensive racial, ethnic, religious, or sexual remarks.





We will remove anyone who advocates or encourages expressions of violence, bigotry, racism, or hatred. Actions that either incite or encourage others to violate these and other policies will not be tolerated.

We encourage our attendees to treat each other with respect. Do not threaten, harass, stalk, or abuse others.

Chat/Q&A Behavior

Each session within the Whova agenda (both pre-recorded and live) will have associated Chat and Q&A areas. Please be mindful that your comments and questions in these areas are visible for all other attendees and presenters to see. Content should be relevant to the material presented in the session and/or the presenters themselves.

Community Area

Community Chats

Attendees have the ability to create their own asynchronous chats within Whova's Community area. Please remember that any event attendees will be able to view and join in these chats. If you create these chats, please do your best to monitor the content for inappropriate discussion and report to appropriate contact below if anyone violates the guidelines. Our team will delete inappropriate content from the Whova admin panel.

If you engage in community chats created by others, your comments in these chats are visible for all other attendees to see. Content should be relevant to the topical discussion you are contributing to. As a contributor, if you see any inappropriate discussion or content, please report it to the appropriate contact below.

Community Meet-ups

Attendees have the ability to create their own virtual Meet-ups within Whova's Community area using their personal Zoom or online conferencing software accounts. While this is a useful feature, SfAA is unable to provide moderators for these community Meet-ups. Please refer to this <u>quick reference guide</u> for moderation tools within Zoom meetings and find <u>tips</u> for moderating here. Please be mindful that any event attendees will be able to view and join these Meet-ups. As moderator, you will have full control over the meet-up and removing disruptive individuals will fall to your discretion. We recommend following the guidelines provided above.

If you create a Meet-up and wish to delete it, please contact the appropriate contact below, as these virtual sessions can only be deleted from the admin panel. If inappropriate comments are made in the chats associated with Meet-ups, please contact the appropriate contact below to get them removed.

Personal Messages

Attendees will only be able to send you personal chat messages if you approve/allow their initial message request. After you approve this request, you can block other attendees from video chatting with you within personal messages but you cannot block them from sending you





personal chats. You can delete any private chat message you receive, but once you send messages they cannot be deleted from the receiver's inbox. If someone is making inappropriate or disruptive comments in your personal messages, please alert the appropriate contact below.

Downloadable Content

Within Whova sessions, attendees can download transcripts and supplementary materials provided by presenters. While some of these may have watermark or copyright notices on them, the following policy applies to all downloadable content. Intellectual property and copyright within presentations and any presentation-related documents remain with the author. The SfAA is licensed to use this content within Whova during the event and 90 days thereafter. Distribution of downloadable content by anyone other than the presenters themselves is strictly prohibited, and we ask attendees to respect the intellectual property shared by presenters at the annual meeting.

Meeting Links

To keep the meeting secure, attendees and presenters are prohibited from sharing meeting links with anyone (including persons both inside and outside of the Whova event) without express permission from the SfAA Office. Sharing links increases the risk of zoom bombing and other outside disruptions. Failure to respect this guideline may result in removal from the event.

Zoom and Meet-up Behavior

Please refer to the best practices below when attending Zoom webinars and meetings, as well as Whova and personal Meet-up rooms.

Dress Appropriately

Though working from home has become the new norm and it is tempting to stay comfortable, please take a few moments to dress appropriately when attending virtual calls. Putting a little effort into how you present yourself portrays a positive image to your colleagues.

Be Aware of Your Surroundings

Adjust your work setup so you face a window or are exposed to plenty of light. And make sure your background is professional and work appropriate. This means:

- No beds (unmade or made) in the background
- No messy rooms or open closets where everyone can see your clutter
- No NSFW (not safe for work) artwork

While kids and pets are adorable (and a much needed distraction for all of us), your colleagues won't love having to talk over a screaming child or barking dog. Please be mindful of noise.





Hands off the Keyboard

Please refrain from typing or engaging in other activities while attending virtual meeting spaces. The sound of your typing can be distracting to others, so if you need to do something please mute your microphone.

Mute Your Microphone When Not Talking

There's nothing more frustrating than hearing an echo noise from conflicting microphones. Muting your microphone when you're not speaking gives other participants the ability to chime in and share their thoughts without distraction or frustration.

Speak Up

Don't be afraid to project your voice. Your colleagues will appreciate being able to hear you without having to strain their ears or turn their volume all the way up.

Avoid Distracting Other Participants

If you turn on your video, please be considerate of the presenters and avoid actions that might be distracting to them and others.

Points of Contact

Please use the listed points of contact below to escalate and receive assistance on any issues you're having during the meeting.

- Whova, General Questions, Admin & Security techcoordinator@appliedanthro.org
- Reporting Ethical Violations SfAA Office, info@appliedanthro.org